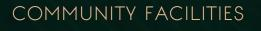


ARIA ON THE PARK

TOWN SQUARE DUBAI

Content



05

TOWN SQUARE DUBAI

06

9

ABOUT ARIA

EXTERIOR & INTERIOR

14

FACILITIES & LIFESTYLE

FLOOR PLANS

21



Town Square Key Facts



10km Jogging Trail



13 km Cycling Trail 260,000sqm of Green Area



Sports Area



Retail Outlets



Embrace Nature's Charm, Live by the Park

Community Facilities



Town Square Park



Swimming Pool



Jogging Track



Splash Pad



GYM

Kids Play Area

Football Pitch





Kids Train

Squash & Tennis

Court

Basketball Courts



Carousel



Retail Outlets



Padel Court



Restaurants & Cafes

Skate Park

Veterinary Clinic

Tailor Shop



Fitness Club



Pet Shop



Laundry Shop



Nurseries



Grooming & Beauty Services



Food Trucks



Barbeque Area







Dog Park



Clinics







Pharmacies







TOWN SQUARE DUBAI

With a central park and landscaped green spaces, the community offers a perfect setting for a healthy and peaceful lifestyle.

Surrounded by jogging trails, cycle lanes, cafes, restaurants and convenience retail, Town Square Dubai has everything you need as energy & warmth permeates every corner!





28 MIN



29 MIN



burj al arab $24~\mathrm{MIN}$



dubai marina 27 MIN

THE ROOM COMPLEXE

DISTRICT 2020

20 MIN



and a second second And American American 中的旧理 sensite. BARD RHELING Sitting Deven when -THE ROOM AND THE NALL Mage: IL BOULD INTERPOSE AND DATEAL ATENDET C WHEN HOLD al electri eman OR AN ADDRESS OF ANTER STREET B.B.I. U.B.I.I. METRAN ANCE TARLE HINE! NATE PART surface and the second SUBBLA IN STATUS STRANGE ON LAVES STAT STREAM STR second his



A Quality of Life Your Family Deserves

ON THE PARK

Featuring stunning 1, 2, and 3 bedroom apartments, our contemporary layouts prioritize both privacy and comfort.

Wake up to breathtaking park views and the sound of nature. Easy access to the boulevard and close proximity to all other amenities.

Arrive at your inviting lobby and retreat to the landscaped courtyard, complete with a swimming pool, expansive deck, and play areas for children. Additionally, relish the convenience of exclusive gym facilities and BBQ areas, ensuring a well-rounded living experience.





Live The Good Life






Timeless Design

ARIA ON THE PARK stands as an architectural marvel, gracefully nestled amongst the main park, harmonizing urban living with breathtaking design.

Experience an Elevated Quality of Life





The Living Space You Deserve

Relax and savor park and pool views from your sunlet and expansive living space, while the bedrooms offer you a personal sanctuary from the day's demands.

With glazed porcelain floors, in-built wardrobes and fitted kitchen, the modern aesthetics and practicality ensures that your home becomes a hub of efficiency and elegance.







Create Your Own Happy Place





Recreational Amenities

Live in a home where a variety of wellness, entertainment and leisure options are just a step away.



BBQ area & Retail outlets




Swimming Pool



Kids Play Areas



Exclusive Residential Gym





Life Extends Beyond Your Home

Town Square Park is an urban green space with vast open lawns, interactive kids play areas that also hosts community engagement pop ups and events.

The 50,000 sqm park is bordered by open-air cafés, hundreds of retail outlets, invigorating jogging trails and a whole lot more amenities for its residents to enjoy.





Floor Plans



1 BEDROOM | TYPE A

5.85 Sq.m / 601.16 Sq.ft
4.36 Sq.m / 46.93 Sq.ft

TOTAL BUILT-UP AREA 60.21 Sq.m / 648.09 Sq.ft



*Balcony sizes vary



1 BEDROOM | TYPE B

SUITE AREA	55.13 Sq.m / 593.41 Sq.ft
BALCONY AREA	5.85 Sq.m / 62.96 Sq.ft

TOTAL BUILT-UP AREA 60.98 Sq.m / 656.38 Sq.ft



*Balcony sizes vary



1 BEDROOM | TYPE C

SUITE AREA	51.58 Sq.m / 555.20 Sq.ft
BALCONY AREA	9.15 Sq.m / 98.48 Sq.ft
TOTAL BUILT-UP AREA	60.73 Sq.m / 653.69 Sq.ft

*Balcony sizes vary



Disclai

1 BEDROOM | TYPE D

SUITE AREA	56.61 Sq.m / 609.34 Sq.ft
BALCONY AREA	4.46 Sq.m / 48.00 Sq.ft

TOTAL BUILT-UP AREA 61.07 Sq.m / 657.35 Sq.ft



*Balcony sizes vary



2 BEDROOM | TYPE A

AREA	MIN	MAX
SUITE AREA	82.93 Sq.m / 892.65 Sq.ft	84.52 Sq.m / 909.76 Sq.ft
BALCONY AREA	5.83 Sq.m / 62.75 Sq.ft	5.85 Sq.m / 62.96 Sq.ft
TOTAL BUILT-UP AREA	88.76 Sq.m / 955.40 Sq.ft	90.37 Sq.m / 972.73 Sq.ft



*Balcony sizes vary



2 BEDROOM | TYPE B

AREA	MIN	MAX
SUITE AREA	84.54 Sq.m / 909.98 Sq.ft	84.53 Sq.m / 909.87 Sq.ft
BALCONY AREA	4.36 Sq.m / 46.93 Sq.ft	5.85 Sq.m / 62.96 Sq.ft
TOTAL BUILT-UP AREA	88.9 Sq.m / 956.91 Sq.ft	90.38 Sq.m / 972.84 Sq.ft



*Balcony sizes vary



Disclaim

2 BEDROOM | TYPE C

SUITE AREA 77.02 Sq.m / 829.03 Sq.ft

BALCONY AREA 6.9 S

6.9 Sq.m / 74.27 Sq.ft

TOTAL BUILT-UP AREA 83.92 Sq.m / 903.30 Sq.ft



*Balcony sizes vary



Disclaim

2 BEDROOM | TYPE D

SUITE AREA	85.72 Sq.m / 922.68 Sq.ft
BALCONY AREA	4.46 Sq.m / 48.00 Sq.ft
TOTAL BUILT-UP AREA	90.18 Sq.m / 970.68 Sq.ft



*Balcony sizes vary



1. All room dimensions are in metric and measured to structural elements and exclude wall finishes and construction tolerances. 2. All dimensions have been provided by our consultant architects. 3. All materials, dimensions, drawings features and amenities are approximate at the time of printing. 4. Actual area may vary from stated area. Drawings not to scale E&OE. The developer reserves the right to make revisions to

2 BEDROOM | TYPE E

SUITE AREA	79.62 Sq.m / 857.02 Sq.ft
BALCONY AREA	8.76 Sq.m / 94.29 Sq.ft
TOTAL BUILT-UP AREA	88.38 Sq.m / 951.31 Sq.ft



*Balcony sizes vary



3 BEDROOM | TYPE A

AREA	MIN	MAX
SUITE AREA	110.9 Sq.m / 1193.71 Sq.ft	111.64 Sq.m / 1201.68 Sq.ft
BALCONY AREA	10.66 Sq.m / 114.74 Sq.ft	10.66 Sq.m / 114.74 Sq.ft
TOTAL BUILT-UP AREA	121.56 Sq.m / 1308.46 Sq.ft	122.3 Sq.m / 1316.42 Sq.ft



*Balcony sizes vary

