

FLOORPLANS



1BEDROOM

14

1 BHK

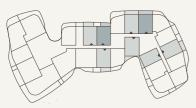
SEA & CITY VIEW

CENTRAL PARK, CITY & MANGROVE VIEW



MANGROVE VIEW

LEVEL 10 TO 22



LEVEL 2 TO 8

FLOORS

2 - 8

10 - 22

INTERIOR

TOTAL

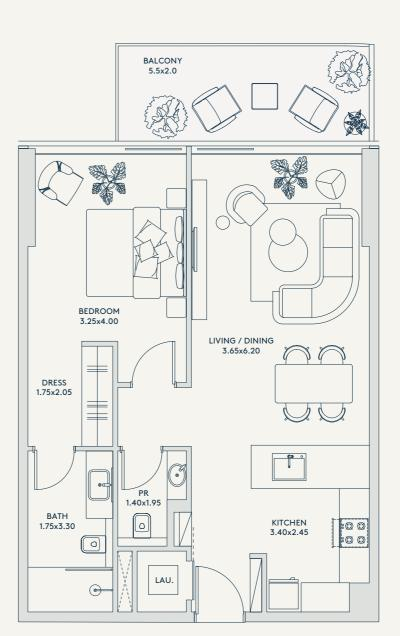
703 SQ.FT.

817 SQ.FT.

AL REEM ISLAND

EXTERIOR

114 SQ.FT.



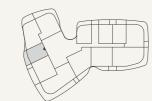




18

1BHK

SEA & CITY VIEW



CENTRAL PARK, CITY & MANGROVE VIEW

LEVEL 10 TO 22

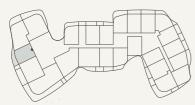
SEA/ MANGROVE

VIEW

MANGROVE VIEW



LEVEL 9 (HORIZON)



LEVEL 2 TO 8

FLOORS 2 - 22

INTERIOR

TOTAL

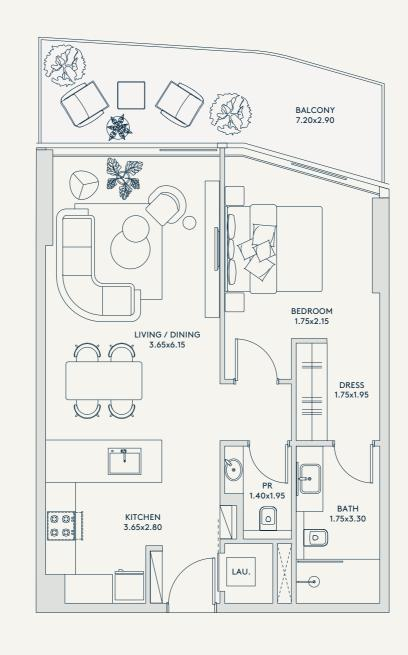
683 SQ.FT.

884 SQ.FT.

RIVAGE AL REEM ISLAND

EXTERIOR

201 SQ.FT.





SEA & CITY VIEW



CENTRAL PARK, CITY & MANGROVE VIEW

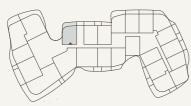
LEVEL 10 TO 22

VIEW

MANGROVE VIEW



LEVEL 9 (HORIZON)



LEVEL 2 TO 8

FLOORS 2 - 22

INTERIOR

TOTAL

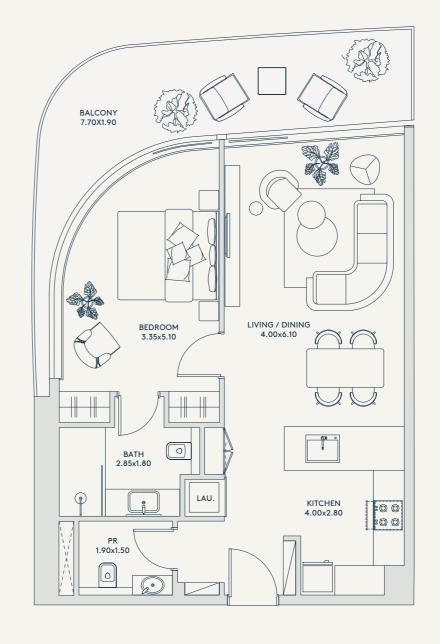
715 SQ.FT.

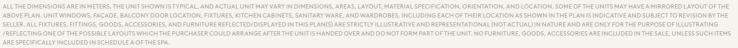
913 SQ.FT.

RIVAGE AL REEM ISLAND

EXTERIOR

198 SQ.FT.







2B

1BHK

FLOORS 2-8 INTERIOR

TOTAL

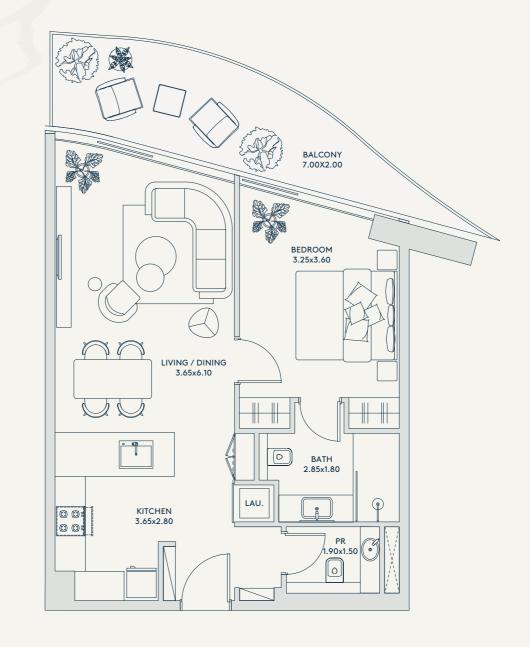
801 SQ.FT.

RIVAGE

EXTERIOR

641 SQ.FT.

160 SQ.FT.







2 1 BHk

FLOORS

2 - 8

INTERIOR

TOTAL

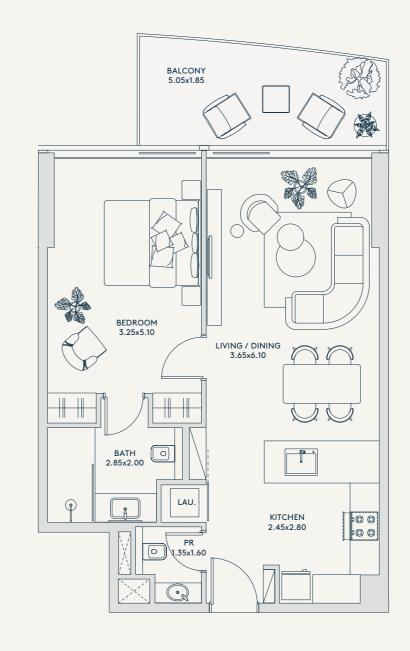
675 SQ.FT.

800 SQ.FT.

RIVAGE

EXTERIOR

125 SQ.FT.







2 1 BHK

FLOORS

2-8

INTERIOR

TOTAL

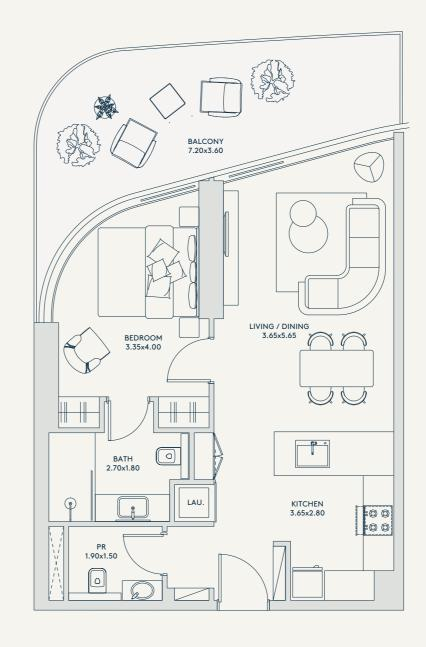
640 SQ.FT.

811 SQ.FT.

RIVAGE

EXTERIOR

171 SQ.FT.







3A

1BHK

FLOORS 2-8 INTERIOR

TOTAL

817 SQ.FT.

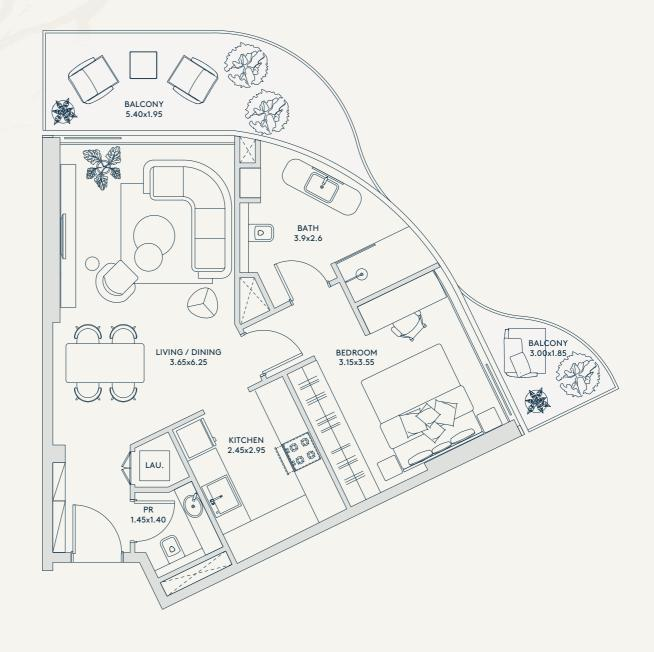
RIVAGE

AL REEM ISLAND

EXTERIOR

652 SQ.FT.

165 SQ.FT.







2 BEDROOM

14

2BHK

FLOORS 2 - 22

INTERIOR

TOTAL

1,248 SQ.FT.

1,455 SQ.FT

RIVAGE AL REEM ISLAND

EXTERIOR

208 SQ.FT



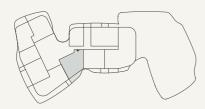




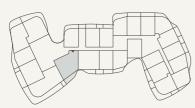
CENTRAL PARK, CITY & MANGROVE VIEW

LEVEL 10 TO 22

MANGROVE VIEW



LEVEL 9 (HORIZON)



LEVEL 2 TO 8



2BHK

FLOORS 4 - 22

INTERIOR

TOTAL

1,074 SQ.FT.

1,231 SQ.FT.

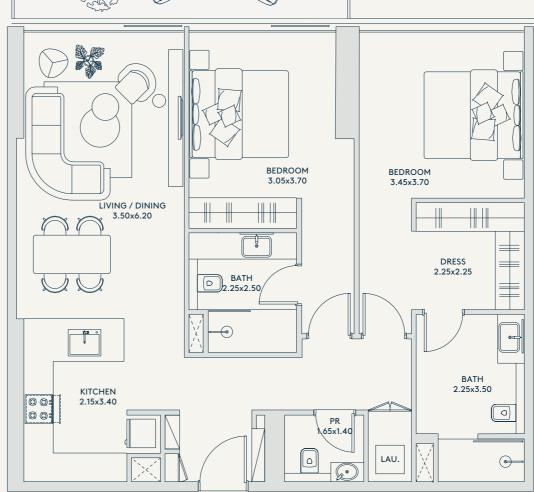
RIVAGE

AL REEM ISLAND

EXTERIOR

157 SQ.FT.





SEA & CITY VIEW



MANGROVE VIEW

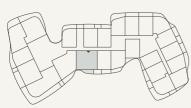
CENTRAL PARK, CITY &

LEVEL 10 TO 22

MANGROVE VIEW



LEVEL 9 (HORIZON)

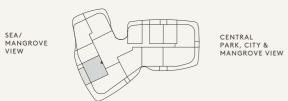


LEVEL 4 TO 8



P 2BHK

SEA & CITY VIEW

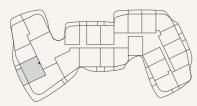


LEVEL 10 TO 22

MANGROVE VIEW



LEVEL 9 (HORIZON)



LEVEL 2 TO 8

FLOORS 2 - 22

INTERIOR

TOTAL

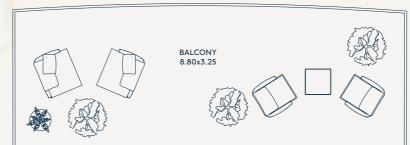
1,071 SQ.FT.

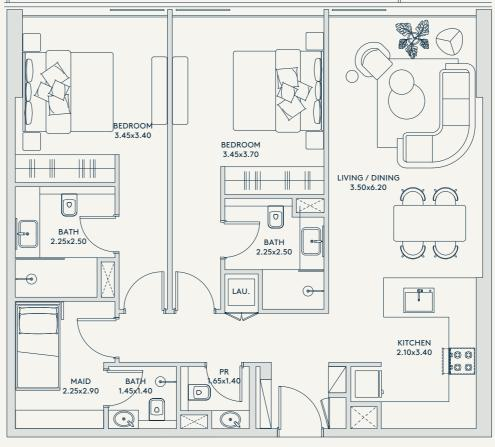
1,377 SQ.FT.

EXTERIOR

306 SQ.FT.









2BHK

SEA & CITY VIEW



CENTRAL PARK, CITY & MANGROVE VIEW

LEVEL 10 TO 22

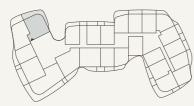
SEA/

VIEW

MANGROVE VIEW



LEVEL 9 (HORIZON)



LEVEL 2 TO 8

FLOORS 2 - 22

INTERIOR

TOTAL

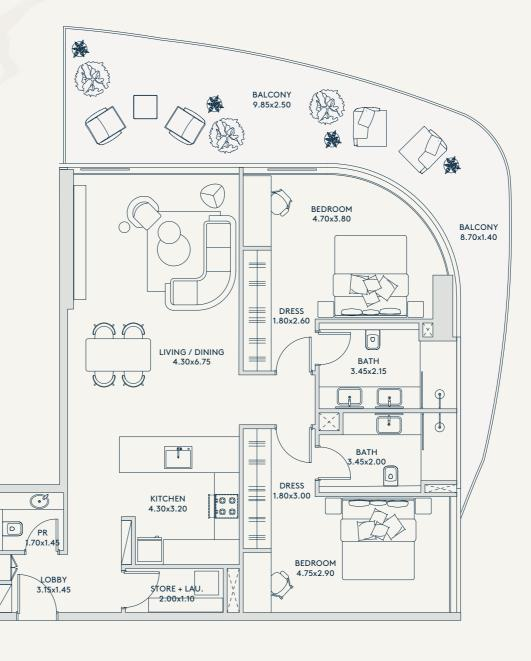
1,190 SQ.FT.

1,606 SQ.FT.

AL REEM ISLAND

EXTERIOR

416 SQ.FT.





TYPE

2BHK

FLOORS 2 - 22

INTERIOR

TOTAL

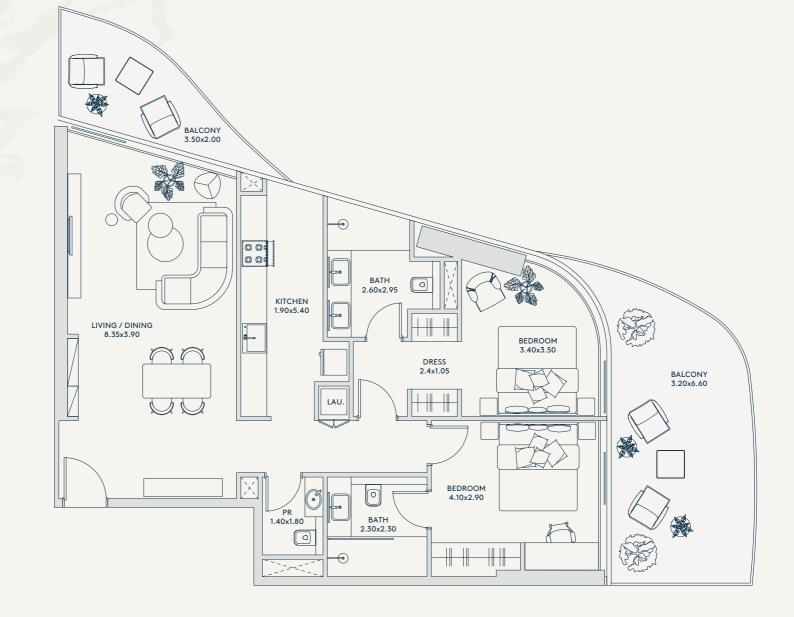
1,063 SQ.FT.

1,394 SQ.FT.

AL REEM ISLAND

EXTERIOR

331 SQ.FT.

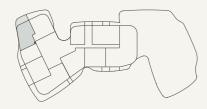


SEA & CITY VIEW

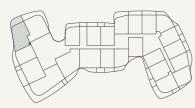


LEVEL 10 TO 22

MANGROVE VIEW



LEVEL 9 (HORIZON)



LEVEL 2 TO 8



5A 2BHK

FLOORS 10 - 22 INTERIOR

TOTAL

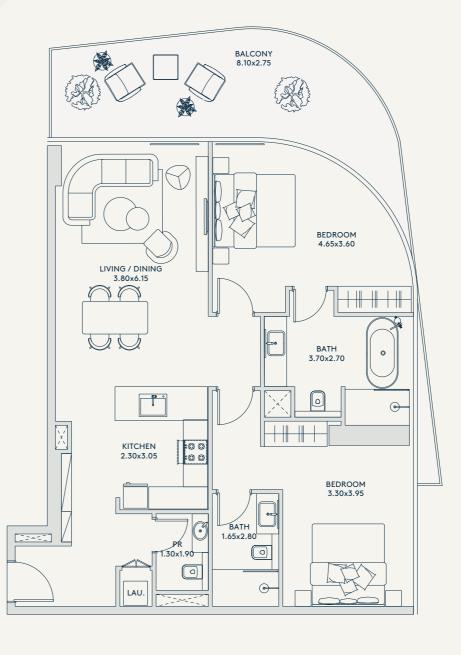
1,079 SQ.FT.

1,326 SQ.FT.

RIVAGE AL REEM ISLAND

EXTERIOR

248 SQ.FT.



SEA & CITY VIEW



CENTRAL PARK, CITY & MANGROVE VIEW

LEVEL 10 TO 22

MANGROVE VIEW



2 BEDROM DUPLEX

TYPE

14

2 BHK DUPLEX FLOORS

3 - 8

INTERIOR

,

TOTAL

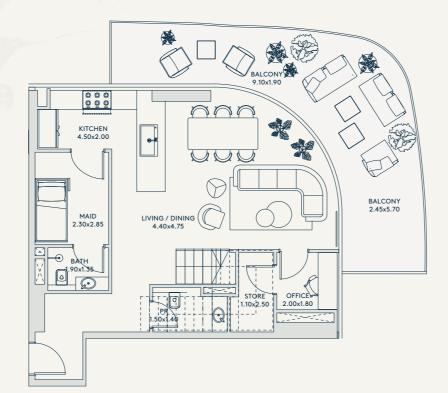
2,070 SQ.FT.

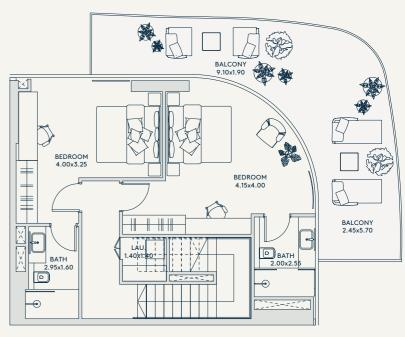
RIVAGE AL REEM ISLAND

EXTERIOR

676 SQ.FT.

1,394 SQ.FT.









2BHK

FLOORS

3 - 8

INTERIOR

1,288 SQ.FT.

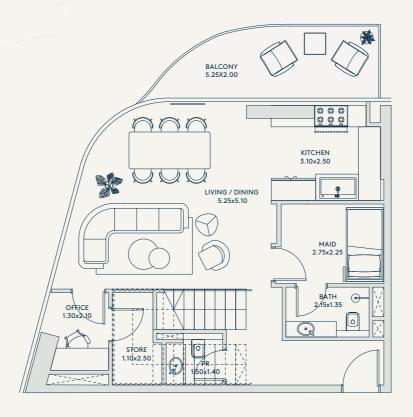
1,526 SQ.FT.

TOTAL

AL REEM ISLAND

EXTERIOR

238 SQ.FT.









23 - 26

INTERIOR

1,488 SQ.FT.

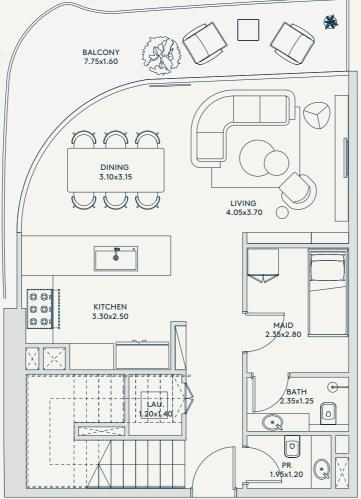
TOTAL

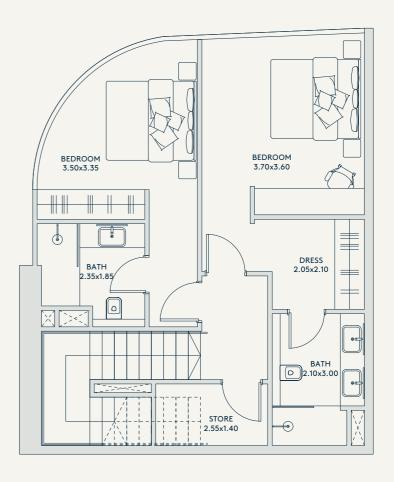
RIVAGE AL REEM ISLAND

2BHK

EXTERIOR 153 SQ.FT.

1,335 SQ.FT.



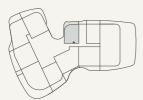


SEA & CITY VIEW

CENTRAL PARK, CITY & MANGROVE VIEW



LEVEL 24 and 26 MANGROVE VIEW



LEVEL 23 and 25



23-26

INTERIOR

TOTAL 1,579 SQ.FT.

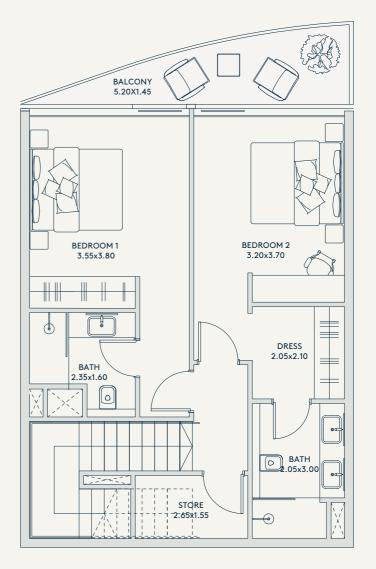
EXTERIOR

255 SQ.FT.

1,324 SQ.FT.



BALCONY 7.10X2.00 DINING 3.20x3.90 LIVING 3.80x3.90 **KITCHEN** 0 0: 3.20x2.25 0 0 0 0 MAID 2.45x2.65 BATH 2,45x1.10 0 0.9x1.55 0 2.05x1.40



CENTRAL PARK, CITY & MANGROVE VIEW VIEW LEVEL 24 and 26 MANGROVE VIEW

SEA & CITY VIEW

ALL THE DIMENSIONS ARE IN METERS. THE UNIT SHOWN IS TYPICAL, AND ACTUAL UNIT MAY VARY IN DIMENSIONS, AREAS, LAYOUT, MATERIAL SPECIFICATION, ORIENTATION, AND LOCATION. SOME OF THE UNITS MAY HAVE A MIRRORED LAYOUT OF THE ABOVE PLAN. UNIT WINDOWS, FAÇADE, BALCONY DOOR LOCATION, FIXTURES, KITCHEN CABINETS, SANITARY WARE, AND WARDROBES, INCLUDING EACH OF THEIR LOCATION AS SHOWN IN THE PLAN IS INDICATIVE AND SUBJECT TO REVISION BY THE SELLER. ALL FIXTURES, FITTINGS, GOODS, ACCESSORIES, AND FURNITURE REFLECTED/DISPLAYED IN THIS PLAN(S) ARE STRICTLY ILLUSTRATIVE AND REPRESENTATIONAL (NOT ACTUAL) IN NATURE AND ARE ONLY FOR THE PURPOSE OF ILLUSTRATING /REFLECTING ONE OF THE POSSIBLE LAYOUTS WHICH THE PURCHASER COULD ARRANGE AFTER THE UNIT IS HANDED OVER AND DO NOT FORM PART OF THE UNIT. NO FURNITURE, GOODS, ACCESSORIES ARE INCLUDED IN THE SALE, UNLESS SUCH ITEMS ARE SPECIFICALLY INCLUDED IN SCHEDULE A OF THE SPA.



SEA/

MANGROVE

23 - 24

INTERIOR

1,467 SQ.FT.

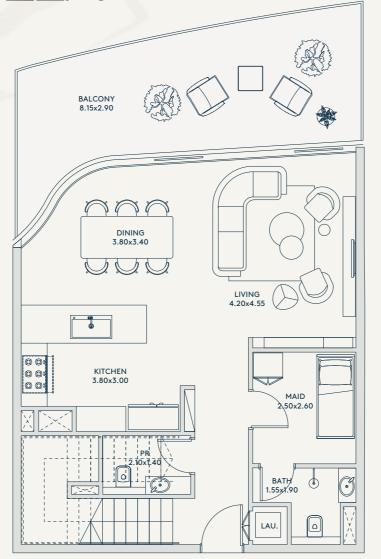
TOTAL

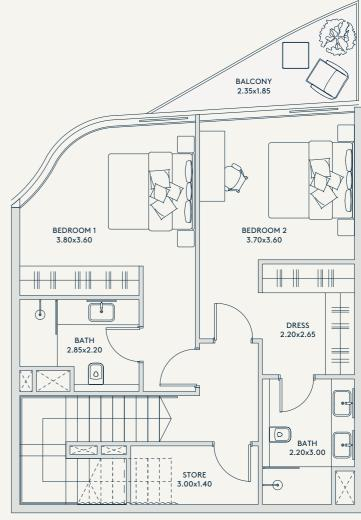
1,813 SQ.FT.

RIVAGE

AL REEM ISLAND

EXTERIOR 346 SQ.FT.





SEA/ MANGROVE

CENTRAL PARK, CITY & MANGROVE VIEW

LEVEL 24

LEVEL 23

VIEW

MANGROVE VIEW

SEA & CITY VIEW





3 BEDROOM

3 BHK

FLOORS

2 - 22

INTERIOR

TOTAL

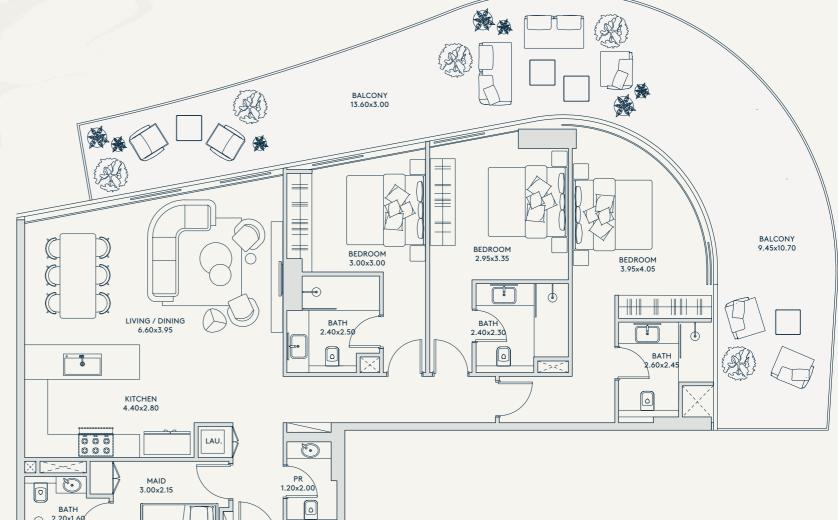
2,279 SQ.FT.

RIVAGE AL REEM ISLAND

EXTERIOR

755 SQ.FT.

1,524 SQ.FT.



2.20x1.6Ø

CENTRAL PARK, CITY & MANGROVE VIEW

SEA & CITY VIEW

MANGROVE VIEW

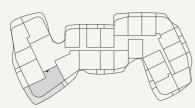
LEVEL 10 TO 22

SEA/

MANGROVE VIEW



LEVEL 9 (HORIZON)



LEVEL 2 TO 8



3 BHK

FLOORS 10 - 22 INTERIOR

TOTAL

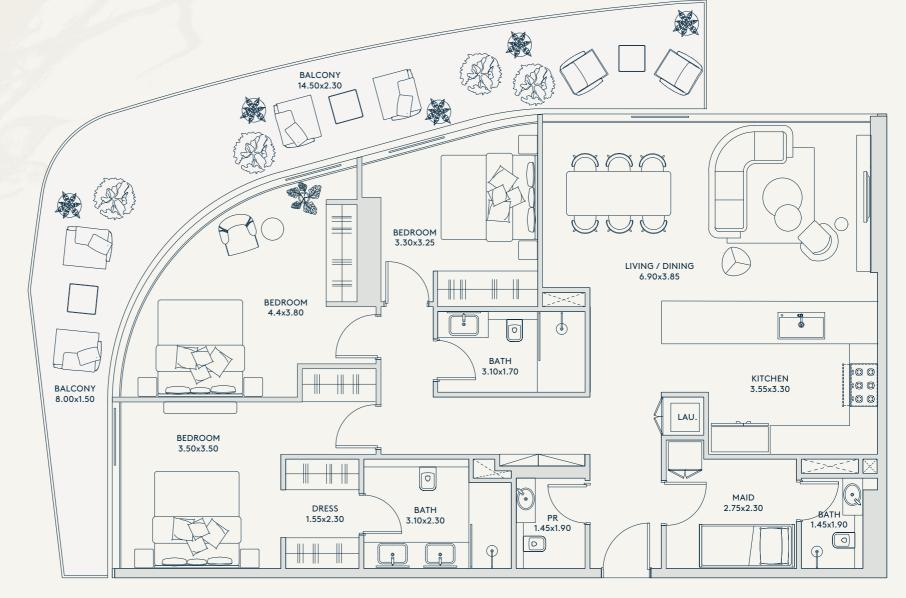
1,508 SQ.FT.

1,985 SQ.FT.

RIVAGE AL REEM ISLAND

EXTERIOR

477 SQ.FT.





MANGROVE



SEA & CITY VIEW

CENTRAL PARK, CITY & MANGROVE VIEW



3 BEDROOM DUPLEX

1A

3 BHK DUPLEX FLOORS **23 - 26**

INTERIOR

TOTAL

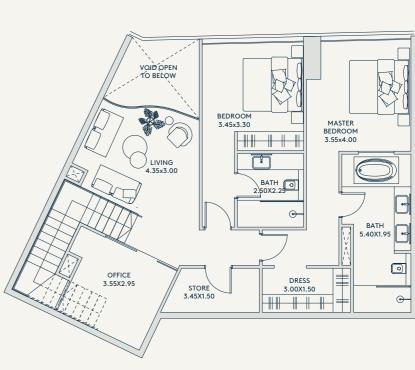
2,250 SQ.FT. 2,403 SQ.FT.

RIVAGE AL REEM ISLAND

EXTERIOR

153 SQ.FT.





SEA & CITY VIEW

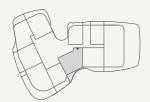


PARK, CITY & MANGROVE VIEW

CENTRAL

LEVEL 24 and 26

MANGROVE VIEW



LEVEL 23 and 25



FLOORS **23 - 26**

1,944 SQ.FT.

TOTAL

2,148 SQ.FT.

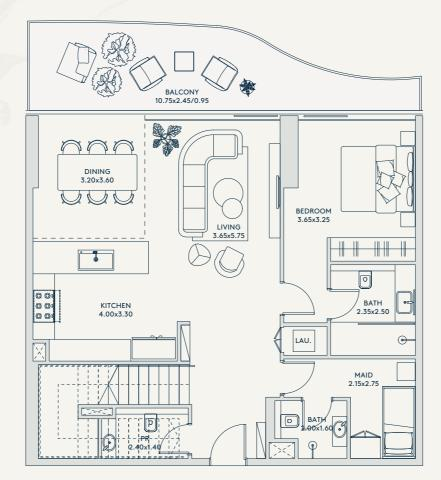
KIV/\Gt

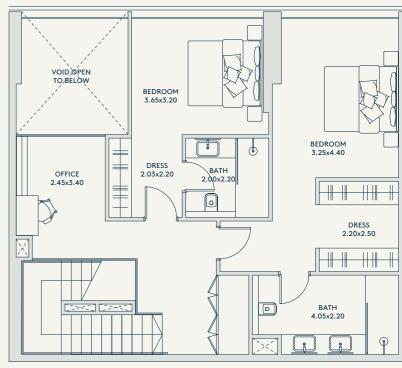
AL REEM ISLAND

2A 3BHK DUPLEX

EXTERIOR

204 SQ.FT.





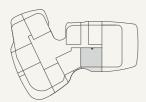


CENTRAL

PARK, CITY & MANGROVE VIEW



LEVEL 24 and 26 MANGROVE VIEW



LEVEL 23 and 25



FLOORS 25 - 26 INTERIOR

TOTAL

3,423 SQ.FT.

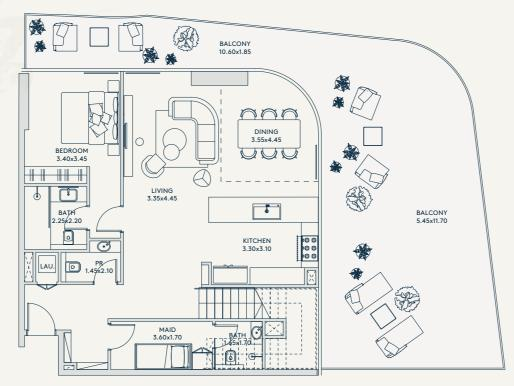
AL REEM ISLAND

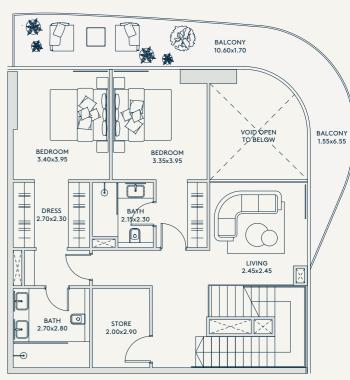
3 BHK

EXTERIOR

1,360 SQ.FT.

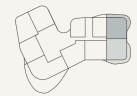
2,063 SQ.FT.





SEA & CITY VIEW

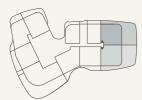
SEA/ MANGROVE



CENTRAL PARK, CITY & MANGROVE VIEW

LEVEL 26

MANGROVE VIEW







FLOORS **23 - 26**

INTERIOR

2,067 SQ.FT.

TOTAL

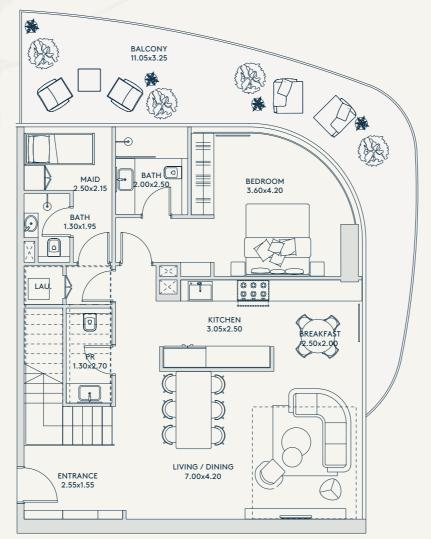
2,484 SQ.FT.

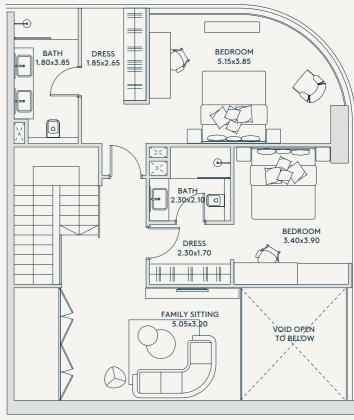
RIVAGE AL REEM ISLAND

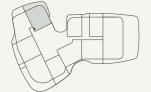
4A 3BHK DUPLEX

EXTERIOR

417 SQ.FT.







SEA & CITY VIEW

MANGROVE VIEW

CENTRAL

PARK, CITY & MANGROVE VIEW

LEVEL 23 and 25

LEVEL 24 and 26

SEA/

VIEW

MANGROVE



5A 3BHK DUPLEX FLOORS **23 - 26**

INTERIOR 2,177 SQ.FT.

TOTAL

2,508 SQ.FT.

RIVAGE AL REEM ISLAND

EXTERIOR

331 SQ.FT.



SEA & CITY VIEW

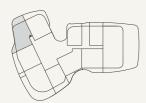
CENTRAL

PARK, CITY & MANGROVE VIEW



LEVEL 24 and 26

MANGROVE VIEW



LEVEL 23 and 25



 $\Delta \Lambda 3BHK$

FLOORS

23 - 26

INTERIOR

2,304 SQ.FT.

TOTAL

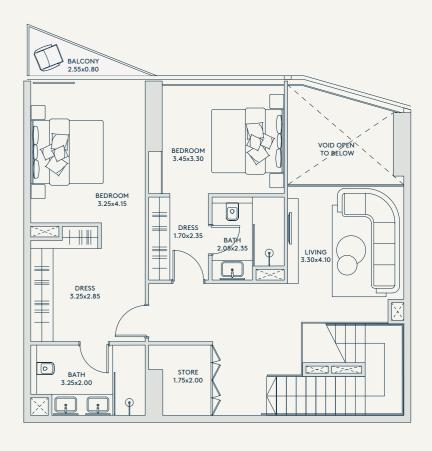
AL REEM ISLAND

EXTERIOR

353 SQ.FT.

1,951 SQ.FT.

BALCONY 10.85x2.90 3.20x3.50 BEDROOM 3.50x4.15 LIVING :00 :00 :00 2.15×2.45 KITCHEN 4.00x3.30 LAU. 2.00x2.80



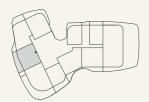
SEA & CITY VIEW

CENTRAL

PARK, CITY & MANGROVE VIEW



LEVEL 24 and 26 MANGROVE VIEW



LEVEL 23 and 25



3 BHK

FLOORS

23 - 24

INTERIOR

TOTAL

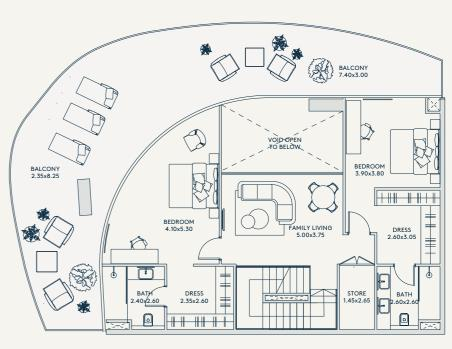
2,368 SQ.FT. 4,131 SQ.FT.

EXTERIOR

1,763 SQ.FT.

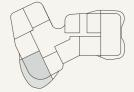
AL REEM ISLAND





SEA & CITY VIEW

SEA/ MANGROVE

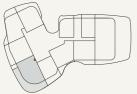


CENTRAL PARK, CITY & MANGROVE VIEW

LEVEL 24

MANGROVE VIEW







SKYPALACE

YPE

SKY PALACE FLOORS

27

INTERIOR

TOTAL

7,048 SQ.FT.

RIVAGE

AL REEM ISLAND

3,603 SQ.FT.

3,445 SQ.FT.

BALCONY 4.25×4.00 DINING 3.60x4.75 BEDROOM BEDROOM OPEN 4.8x4.9 PLUNGE 4.45x2.50, POOL DIRTY MAID T M(>< DRESS ВАТН 📵 5.9x2.2 ENTRANCE FOYER 2.80x2.50 BEDROOM 5.4x3.90 FOYER 1 0 C BATH 5.4x2.25 BALCONY 11.00x25.00 MASTER BEDROOM DRESS

MANGROVE VIEW SEA & CITY VIEW

SEA/ MANGROVE

LEVEL 27



CENTRAL PARK, CITY & MANGROVE VIEW



TYPE

FLOORS

27

INTERIOR

TOTAL

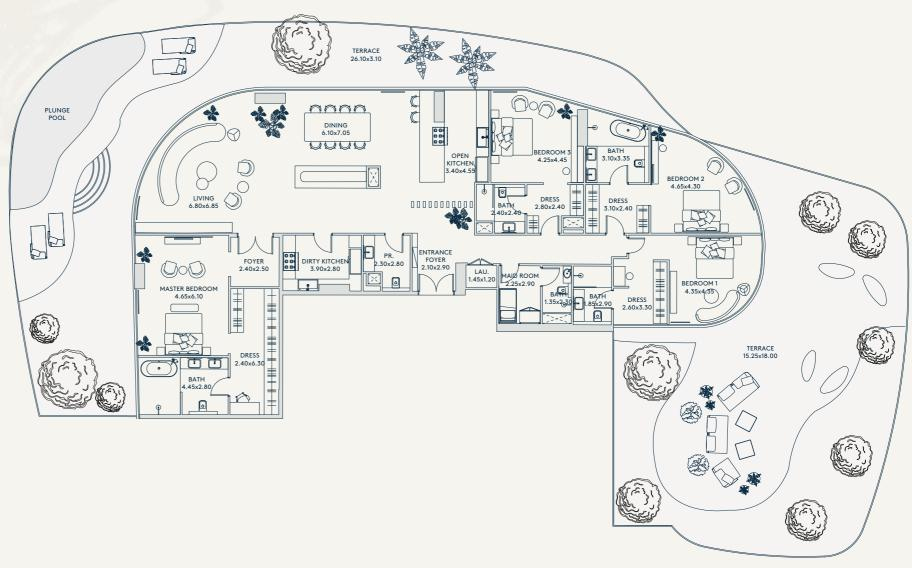
3,629 SQ.FT.

7,790 SQ.FT.

EXTERIOR

4,161 SQ.FT.





MANGROVE VIEW SEA & CITY VIEW



LEVEL 27



CENTRAL PARK, CITY & MANGROVE VIEW





SKYVILLA

FLOORS 23-24

INTERIOR

TOTAL

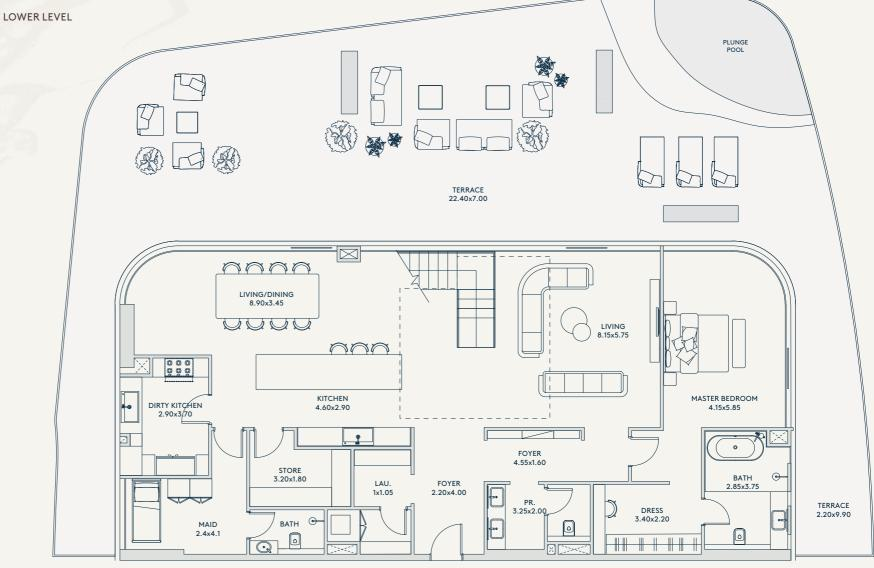
4,108 SQ.FT.

7,092 SQ.FT.

AL REEM ISLAND

EXTERIOR

2,984 SQ.FT.



SEA & CITY VIEW



LEVEL 23



PARK, CITY & MANGROVE VIEW



TYPE



FLOORS

23-24

INTERIOR

TOTAL

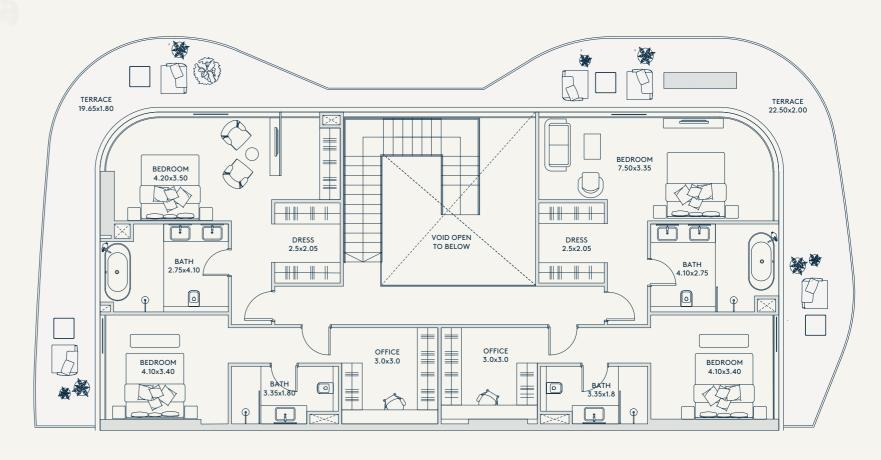
7,092 SQ.FT.

AL REEM ISLAND

EXTERIOR

2,984 SQ.FT.

4,108 SQ.FT.

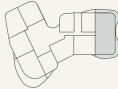


SEA & CITY VIEW

PARK, CITY & MANGROVE VIEW



LEVEL 24



MANGROVE VIEW



FLOORS 25-26

INTERIOR

TOTAL

6,109 SQ.FT.

3,101 SQ.FT.

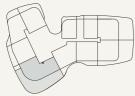




SEA & CITY VIEW



LEVEL 25



CENTRAL PARK, CITY & MANGROVE VIEW

MANGROVE VIEW



25-26

INTERIOR

TOTAL

6,109 SQ.FT.

RIVAGE AL REEM ISLAND

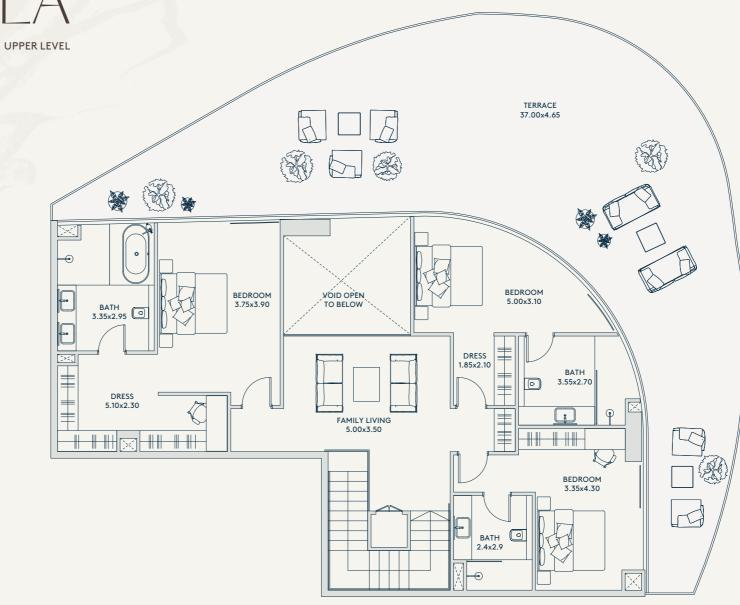
2A

SKY VILLA

EXTERIOR

3,008 SQ.FT.

3,101 SQ.FT.



SEA & CITY VIEW

SEA/ MANGROVE VIEW

LEVEL 26



CENTRAL PARK, CITY & MANGROVE VIEW







