

EDGE ESTATES

FLOOR PLANS

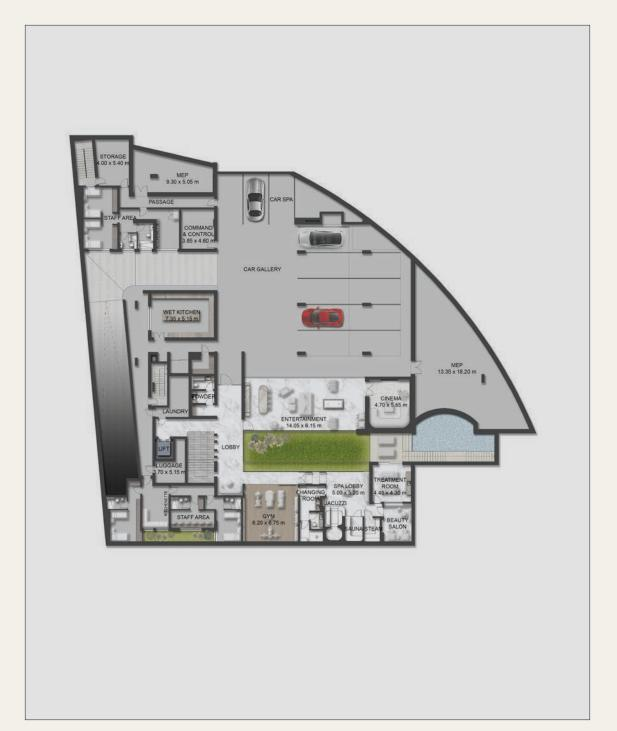


EDGE FLOOR PLAN 8 BEDROOM

Total Area	2,807 sqm / 30,213 sqft
Garage	492 sqm / 5,300 sqft
Balcony / Terrace	28 sqm / 300 sqft
Internal Area	2,287 sqm / 24,612 sqft

BASEMENT

1,485 sqm / 15,989 sqft



GROUND FLOOR

552.22 sqm / 5,944 sqft



FIRST FLOOR

736 sqm / 7,923 sqft



ROOF

33 sqm / 357 sqft





EDGE FLOOR PLAN 8 BEDROOM - EXTENDED LIVING

Internal Area	2,335 sqm / 25,138 sqft
Balcony / Terrace	28 sqm / 300 sqft
Garage	492 sqm / 5,300 sqft
Total Area	2,856 sqm / 30,738 sqft

BASEMENT

1,485 sqm / 15,989 sqft



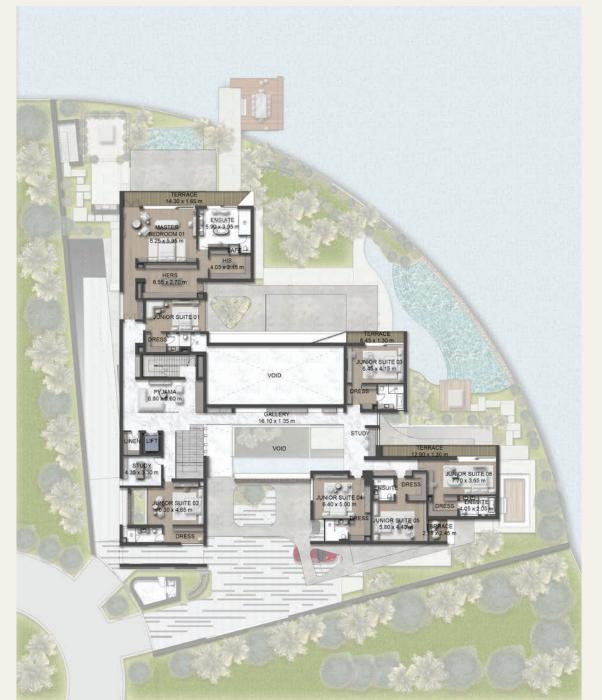
GROUND FLOOR

601.03 sqm / 6,469 sqft



FIRST FLOOR

736 sqm / 7,923 sqft



ROOF

33 sqm / 357 sqft





CUSTOMIZATIONS GROUND FLOOR

EXECUTIVE OFFICE

GCLSTTTOCSI

GUEST HOUSE PRIVAT

PRIVATE LOUNGE FITNESS HUB



A fully equipped office suite to facilitate the ultimate work-from-home experience.



A separate hotel-style suite for guests who value their privacy.



Entertain in style in a private lounge designed for intimate gatherings.



Nurture your body and soul in a self-contained home gym complete with yoga studio.



CUSTOMIZATIONS FIRST FLOOR

MEGA MASTER

LOCAL STATE OF THE PARTY OF THE

Luxury living at its finest beckons with an ultra-spacious master suite that opens out onto a terrace overlooking the Lagoon and superb views.

SUPER MASTER



Opt for this suite with an ample walk-in closet, and get dressed in style everyday. With its own bathroom, this is the perfect place for a private beauty retreat.

DOUBLE MASTER



A generously sized master suite comprising a bedroom with many features such as a freestanding bathtub, his and hers walk-in closets and much more.

CHILLOUT ZONE



A generous self-contained space dedicated for relaxing and intimate gatherings with friends and family, chilling in front of the TV.



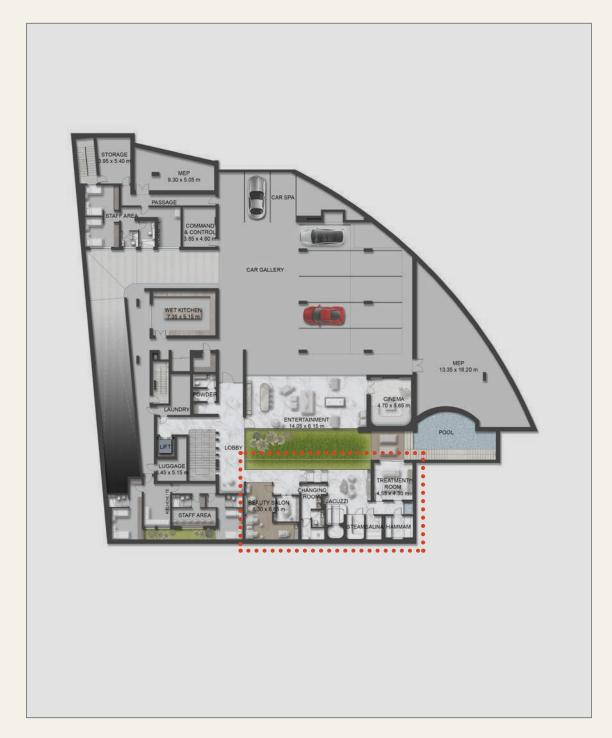
CUSTOMIZATIONS BASEMENT

SOLUS RETREAT

TOUR ASSET DAY ASSET COMMAND DAY ASSET COMMAND DAY ASSET COMMAND CAR CALLERY CARCALLERY CARCA

An elegant entertainment zone with a private cinema suite.

MEGA SPA



Indulge in the pursuit of wellness with a luxurious home spa.







SHORE ESTATES

FLOOR PLANS



SHORE FLOOR PLAN 7 BEDROOM

Internal Area	1,751 sqm / 18,843 sqft
Balcony / Terrace	69 sqm / 746 sqft
Garage	378 sqm / 4,063 sqft

Total Area

2,197 sqm / 23,652 sqft

BASEMENT

965 sqm / 10,388 sqft



GROUND FLOOR

525.5 sqm / 5,656 sqft



FIRST FLOOR

666 sqm / 7,172 sqft



ROOF

41 sqm / 436 sqft





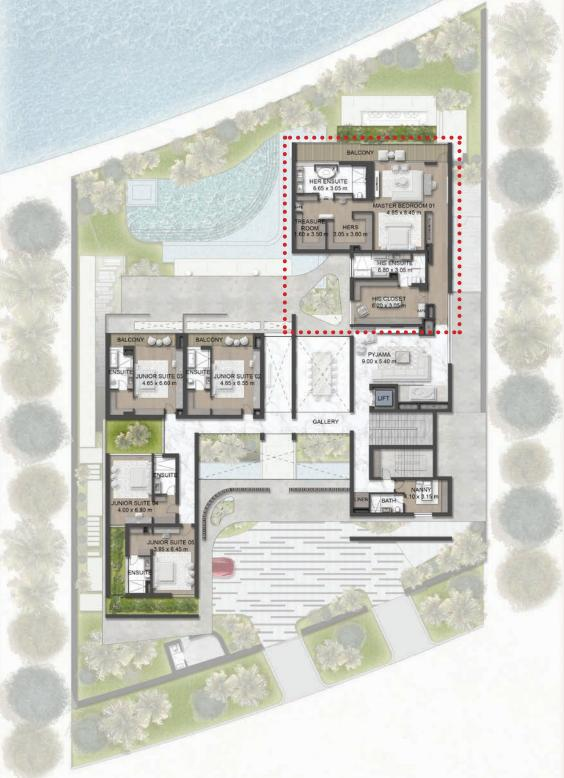
CUSTOMIZATIONS FIRST FLOOR

MEGA MASTER



Luxury living at its finest beckons with an ultra-spacious master suite that opens out onto a terrace overlooking the Lagoon and superb views.

SUPER MASTER



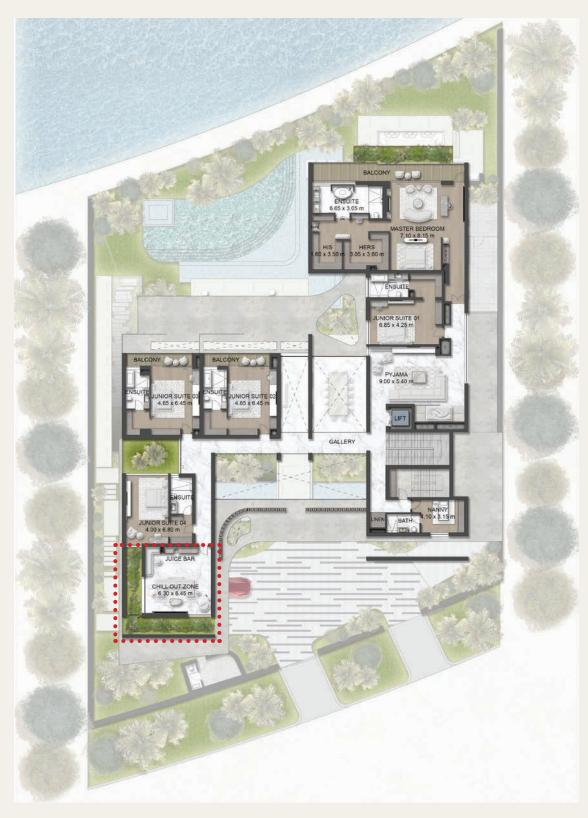
Opt for this suite with an ample walk-in closet, and get dressed in style everyday. With its own bathroom, this is the perfect place for a private beauty retreat.

DOUBLE MASTER



A generously sized master suite comprising a bedroom with many features such as a freestanding bathtub, his and hers walk-in closets and much more.

CHILLOUT ZONE



A generous self-contained space dedicated for relaxing and intimate gatherings with friends and family, chilling in front of the TV.



