FLOOR PLANS

Greenway 2

EMAAR SOUTH

EMAAR

FACADE STYLE 1



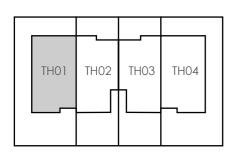
IVY STYLE 4 BEDROOM

UNIT	TOTAL AREA	
4 PLEX - TH01	2755.45 SQFT	255.99 SQM
SUITE AREA	2213.49 SQFT	205.64 SQM
GARAGE AREA	422.59 SQFT	39.26 SQM
BALCONY/TERRACE AREA	119.37 SQFT	11.09 SQM
-		



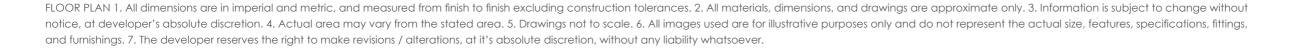


KEY PLAN



4 PLEX

GROUND FLOOR



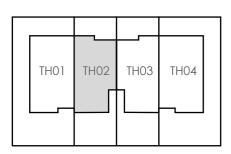




IVY STYLE 3 BEDROOM

UNIT	TOTAL AREA	
4 PLEX - TH02	2447.71 SQFT	227.40 SQM
SUITE AREA	1978.73 SQFT	184.16 SQM
GARAGE AREA	395.25 SQFT	36.72 SQM
BALCONY/TERRACE AREA	73.73 SQFT	6.85 SQM

KEY PLAN



4 PLEX

GROUND FLOOR



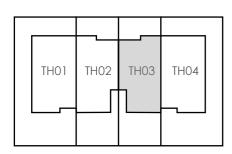


IVY STYLE 3 BEDROOM

TOTAL AREA	
40 SQM	
83 SQM	
72 SQM	
85 SQM	
7	



KEY PLAN



4 PLEX

GROUND FLOOR





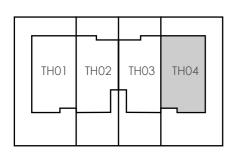
IVY STYLE 4 BEDROOM

UNIT	TOTAL AREA	
4 PLEX - TH04	2755.45 SQFT	255.99 SQM
SUITE AREA	2213.49 SQFT	205.64 SQM
GARAGE AREA	422.59 SQFT	39.26 SQM
BALCONY/TERRACE AREA	119.37 SQFT	11.09 SQM






KEY PLAN



4 PLEX

GROUND FLOOR





FACADE STYLE 3




ILYA STYLE 4 BEDROOM

UNIT	TOTAL AREA	
4 PLEX - TH01	2753.08 SQFT	255.77 SQM
SUITE AREA	2214.03 SQFT	205.69 SQM
GARAGE AREA	422.16 SQFT	39.22 SQM
BALCONY/TERRACE AREA	116.89 SQFT	10.86 SQM





KEY PLAN



4 PLEX

GROUND FLOOR








ILYA STYLE 3 BEDROOM

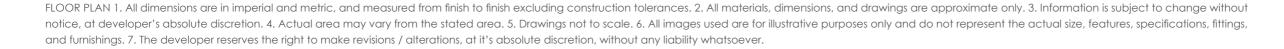
UNIT	TOTAL AREA	
4 PLEX - TH02	2446.20 SQFT	227.26 SQM
SUITE AREA	1979.16 SQFT	183.87 SQM
GARAGE AREA	395.14 SQFT	36.71 SQM
BALCONY/TERRACE AREA	71.90 SQFT	6.68 SQM

KEY PLAN



4 PLEX

GROUND FLOOR



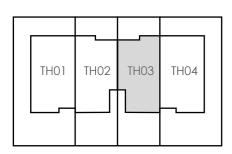




ILYA STYLE 3 BEDROOM

UNIT	TOTAL AREA	
4 PLEX - TH03	2446.20 SQFT	227.26 SQM
SUITE AREA	1979.16 SQFT	183.87 SQM
GARAGE AREA	395.14 SQFT	36.71 SQM
BALCONY/TERRACE AREA	71.90 SQFT	6.68 SQM

KEY PLAN



4 PLEX

GROUND FLOOR






ILYA STYLE 4 BEDROOM

UNIT	TOTAL AREA	
4 PLEX - TH04	2753.08 SQFT	255.77 SQM
SUITE AREA	2214.03 SQFT	205.69 SQM
GARAGE AREA	422.16 SQFT	39.22 SQM
BALCONY/TERRACE AREA	116.89 SQFT	10.86 SQM





KEY PLAN



4 PLEX

GROUND FLOOR



